

How to use the Alternative Guide to Postgraduate Funding

<u>The Alternative Guide to Postgraduate Funding</u> is a web resource that UWS subscribe to, making it free for our students and prospective students to use. It includes a funding database of over 600 charities and trusts, and access comprehensive guidance on how to produce a high-quality application.

It truly is an excellent resources, but you'll only get the best out of it by using it effectively. This guide will help you do that.

How to access:

You may come across the Alternative Guide to Postgraduate Funding when exploring the web information we have on <u>money, fees and funding</u>. If not, you'll find this on our <u>Alternative Trusts & Scholarships</u> webpage.

Scroll to the sections titled 'Searching for your own funds' and you will find The Alternative Guide to Postgraduate Funding alongside other organisations that we recommend you use to search for this type of alternative funding.

How to sign up:

<u>If you are not currently enrolled at UWS</u>, send an email to us at <u>ago@uws.ac.uk</u> and we will respond immediately with a PIN.

Once you have this PIN, open <u>The Alternative Guide to Postgraduate Funding</u> webpage and enter the PIN and your email address in the green box.

You will immediately be emailed with a personal username and password, giving you full access to this resource.

Register for pers	onal username/password	
1 I'm a Current Stude	nt or staff member. Email me personal username and password!	
University Email:	[7] GO!	
2 I am a prospective s	student. Email me personal username and password !	
Alternative Guide Pin:	[?] Email Address: [?] GO!	

<u>If you are already a UWS student</u>, open <u>The Alternative Guide to Postgraduate Funding</u> webpage and enter your student email address (ending ac.uk) in the green box.

You will immediately be emailed with a personal username and password, giving you full access to this resource.

Register for personal username/password	
I'm a Current Student or staff member. Email me personal username and password! University Email:	
2 I am a prospective student. Email me personal username and password ! Alternative Guide Pin: [?] Email Address: [?] GO!	

How to log in:

Once you have been sent your personal username and password, you can use these to log in through the blue box on <u>The Alternative Guide to Postgraduate Funding</u> webpage.

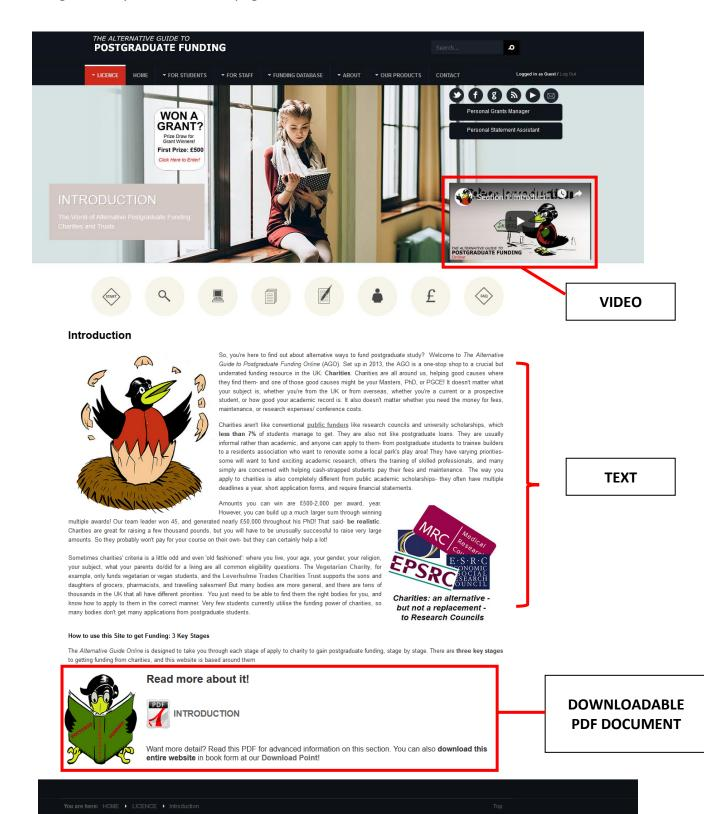
Login Now	W! th my personal username/password for the Alternative Guide (If you have them) [?]	
User Name:	Password: Login! Forgot your use	mame/password?
2 Login auto	Itomatically from campus right now! [?]	

You are now ready to get the most out of the Alternative Guide to Post Graduate Funding. Using your personal username and password will ensure this is bespoke to you.

How to use The Alternative Guide to Postgraduate Funding:

There are a lot of features and guidance that will make this site work well for you, but it's important to remember that it will only work for you when you use it well, and put the effort in.

The general layout of each webpage includes:



ved. Designed by JoomlArt.com

This means you can access the information in a way that best suits you.


2019 Postgraduate Funding for Ur

What to expect:

You'll find easy to navigate buttons that will help you find what you are looking for, and give you a start to finish approach to applying for funds.



You now have access to a funding database that boasts over 1000 funders. That's a lot! In order to get the best out of this, make sure you read all the information and tips on searching for funding and getting the most from this site.




You can use this Database in conjunction with Personal Grants Manager, which will allow you to keep a record of the funds you might shortlist, and keep track of your application.

The Personal Statement Assistant can help you with your persuasive argument and how to structure your ideas.

The site offers lots of help and guidance, including sample letters for all aspects of applying for funds, from requesting application forms, to preparing a personal statement. Where the site gives this help, use it, but don't just copy and paste!

Remember, you are aiming to make yourself stand out, so make sure you personalise any letters or statements and make these bespoke to you.



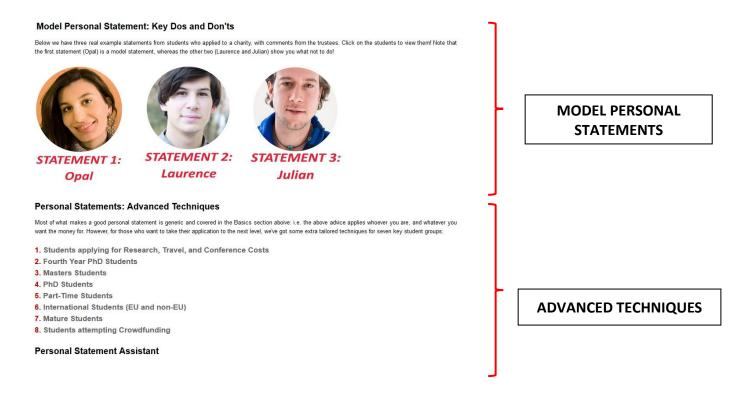
When it comes to these funds, there will often be a requirement to include a financial statement. In some cases this will be because the funding organisation may be seeking to award their funds to those who demonstrate most financial need. In other cases, the organisation may simply want to get a picture of what you need an award for.

In any event, make use of the Financial Statement Assistant, which will help you prepare this information effectively.

Financial Statement Assistant						
Financial Statement Assistant below will help you plan your financial statement smartlyl Just choose Version 1 if you are budgeting for fees and maintenance and Version 2 for research, travel, and conferences.			-	Financial Statement		
	ant will also calculate your o ent as a text document if yo		££			
/ERSION 1 (fees ar	ement Assistant. Would you ad maintenance appl cted Income and E	ications) or VERSION 2 (1 Expenditure	research, trave	l, and conference	e applications)?	
/ERSION 1 (fees ar	id maintenance appl	ications) or VERSION 2 (I	research, trave	l, and conference	e applications)?	
VERSION 1 (fees ar Version 1: Project	id maintenance appl	ications) or VERSION 2 (1 Expenditure	fesearch, trave	l, and conference	applications)?	
/ERSION 1 (fees ar	id maintenance appl	ications) or VERSION 2 (1 Expenditure Income	research, trave المعالمة المعالمة المعالمة	I, and conference	applications)?	
/ERSION 1 (fees ar /ersion 1: Project Expenses ? Course Fees	id maintenance appl	ications) or VERSION 2 (I Expenditure Income ? Part-time Work	fesearch, trave	I, and conference	applications)?	
/ERSION 1 (fees ar /ersion 1: Projec Expenses ? Course Fees ? Rent	id maintenance appl	ications) or VERSION 2 (I Expenditure Income ? Part-time Work ? Grants	research, trave ٤ ٤ ٤	I, and conference	e applications)?	

Your personal statement might not be the biggest part of your application, but it is undoubtedly the most important. Your aim is to create a compelling personal statement.

With that in mind, pay particular attention to the personal statement section of the site, and the wealth of guidance and support on how to approach this key element of your application. This includes:



Help from real life:

The site was designed and built by two individuals who very successfully used these approaches to secure funding. This network of success has grown and the site now features lots of case studies and stories that we hope will inspire you.

We won't lie...searching and applying for funds in this way involves a lot of work but the reward can be significant. We hope this guidance will help you get the most out of The Alternative Guide to Postgraduate Funding.